

Oldham SACRE report for 2015-2016







Contents

Page	1	Title page
Page	2	Contents and introduction
Page	5	Officers for 2015-2016
Page	6	The Oldham picture
Page	7	Standards
Page	8	Complaints
Page	10	Appendix 1 Examination GCSE and GCE Results 2015
Page	22	Appendix 2 Membership of Oldham SACRE 2015-2016

Introduction.

Oldham SACRE has continued to receive significant support and encouragement via Oldham Council. The Council has remained an active and interested supporter of SACRE and its officers regularly attend meetings and have secured the resources that keep it in good health.

In the course of the year Oldham SACRE said farewell to Mrs Karen Holmes, Clerk to SACRE for over 20 years and Mr David Barter who moved to another local authority. Both were formally thanked for their support for the SACRE.

The annual conference sponsored by Oldham Council has brought notable speakers; with a high profile in Religious Education to contribute to training and for the first time the conference was held in the European Islamic Centre in Oldham. Thanks were expressed for the use of facilities and opportunity to explore the centre as a focus for educational visits. The teachers taking part in the Getting to Good Project (re-baptised "Getting to GR8") welcomed the support Alan Brine HMI and Ms Naomi Anstiss as consultant.

Oldham Council also continued to promote a structure of subject leads in primary and secondary phases and several RE network meetings took place with the leads reporting to SACRE regularly.

A group of schools began the Getting to GR8 pilot using **RE QUALITY MARK (REQM)** as a tool for school improvement. SACRE was grateful for the funding for the consultancy from Culham St Gabriel

Rochdale and Oldham SACREs have met jointly in the past and links were maintained through throughout the year and collaboration with the Mr Peter Owen, officer for Rochdale SACRE was maintained.

The SACRE produced an annual plan which has been monitored by an RE consultant and designated officers in the Council. SACRE welcomed the transitional arrangements to ensure the appointment of a new clerk to SACRE, put in place by Oldham Council. Whilst grateful for the time members have given to support SACRE, concerns were expressed about the regular attendance of members with some meetings barely quorate.

It was intended to look towards making the meetings as inviting as possible.

Review of 2015-2016

Three meetings of Oldham SACRE took place at:

The Crompton Suite Level 2, Oldham Civic Centre St Thomas CE Primary School, Leesfield Saddleworth School, Uppermill, Saddleworth Tuesday 10th November 2015 Thursday 10th March 2016 Tuesday 16th June 2016

Items on the Agenda included:

- Determinations and implications for Academies and how SACRE can help
- Collaboration between SACREs in Oldham and Rochdale Councils
- The policy for Determinations in the Local Authority Schools
- The significance and impact of the OFSTED framework on schools and the role of SACRES
- Visits to schools by members of the SACRE
- Holocaust Day events
- Contribution of Humanists to the work of Oldham SACRE
- The impact of events globally which had an impact on members of religious groups in Oldham and Rochdale
- The role of officers and consultants in relation to the Councils carrying out their statutory duties in relation to Religious Education and worship
- The work of subject leads in both phases and importance of Subject Networks
- The issue of remarking of examination papers
- Preparation for new GCSE and GCE syllabi and the challenges
- Policies relating to visits by schools to places of worship
- Work of European Islamic Centre Oldham
- Cooption of RE subject leads onto SACRE
- Schools with Soul (SMSC) and role of governing bodies***
- A New Settlement: Religion and Belief in schools discussion of circulated report
- Support from Farmington Institute for scholarships
- RE work in St Thomas CE School Leesfield and Saddleworth School
- Overview of National Reports including Living with difference
- Pledge for Peace circulated to SACRE members
- Constitution of Oldham SACRE
- Results in public examinations
- The development of a Religious Education Quality Mark (REQM) for schools
- Collective worship report from school visit by SACRE members
- Support methodology for Oldham's Agreed Syllabus and Professional development opportunities for teachers
- Briefing of school governors on RE and collective worship through the governors' termly training programme
- A development plan for SACRE in 2015-2016
- A standard agenda for future SACRE meetings

Oldham Council was commended for its active support to SACRE and the positive initiatives especially in the field of professional development for teachers of RE.







Officers 2015-2016

Chair of SACRE

Vice Chair of SACRE

Clerk to SACRE

Mrs Karen Holmes Oldham Council Mrs Carol Hyde Oldham Council

Lt Simon Rowney

Mr Peter Butler

Business Support Officer

Mrs Carol Hyde Oldham Council Mr Peter Hawkins Oldham Council

Oldham Council

Mr Dave Barter Head of School Performance Oldham Council







The Oldham picture

The demographic profile shared with professionals in the Oldham Agreed Syllabus puts Oldham in the context of the 9 other Greater Manchester Authorities.

Source: 2011 CENSUS Office for National Statistics

Area	Religion	Christian	Buddhist	Hindu	Jewish	Muslim	Sikh	Other religion	No religion	not stated
North West	7,052,177	4,742,860	20,695	38,259	30,417	356,458	8,857	19,166	1,397,916	437,549
Greater Manchester	2,682,528	1,657,594	<mark>9,555</mark>	23,478	25,013	232,787	5,322	7,429	557,129	164,221
Bolton	276,786	173,608	574	5,988	174	32,385	118	721	47,567	15,651
Bury	185,060	116,036	453	817	10,302	11,279	301	422	34,381	11,069
Manchester	503, 1 27	245,247	3,879	5,452	2,613	79,496	2,292	1,889	127,485	34,774
Oldham	224,897	134,167	371	1,233	108	39,879	70	406	36,169	12,494
Rochdale	211,699	128,186	403	642	216	29,426	71	430	40,014	12,311
Salford	233,933	150,111	1,040	1,504	7,687	6,030	324	691	52,105	14,441
Stockport	283,275	179,055	853	1,666	1,340	9,431	330	964	71,126	18,510
Tameside	219,324	140,322	511	3,223	89	9,705	102	651	51,674	13,047
Trafford	226,578	143,639	768	2,271	2,413	12,994	1,652	566	47,968	14,307
Wigan	317,849	247,223	703	682	71	2,162	62	689	48,640	17,617

Support for maintaining standards in RE

Throughout 2015-16 academic year, support for RE in Oldham continued to be provided by a consultant, funded for 10 days by Oldham Council. Consultant support was provided by an RE professional who had supported SACRE for several years. Tasks included, convening and chairing teacher network meetings, leading training sessions on RE for schools, reporting to SACRE, helping to organise events such as Conferences and Network meetings, monitoring provision and standards in schools and developing strategies to encourage schools to review provision for RE in the light of developments and changes to the curriculum and the implementation of a new Religious Education syllabus.

The key messages in the Agreed Syllabus for Religious Education launched, in 2013 for implementation in 2014, were; the importance of knowledge and understanding, reflecting and responding and enquiring and working creatively as a basis for lively religious education.

Additionally, Oldham Association of Secondary Headteachers provided resources for supporting the maintenance of standards. Their representative, Ms Rachael Sunderland has attended SACRE regularly. SACRE has also received support from school leaders in Primary schools especially from the subject lead Mrs Sue Callaghan, Headteacher of Christ Church CE School Denshaw.

Subject leads that began work in 2014 were co-opted to SACRE and liaised with the consultant electronically through the Oldham "FIRST CLASS" intranet and have provided ongoing mutual specialist support to colleagues in schools through the "First Class" **RE Conference Website**. The SACRE was keen to explore the way in which subject networks for RE in both phases could be energised in the light of the overall changes to curriculum provision in order to secure the spreading of best practice and challenging schemes of work. The major documents supporting the Agreed Syllabus and the Agreed Syllabus itself were available electronically to download from the Oldham Council website.



Annual Conference 2015


Oldham Council supported a conference for religious education practitioners, school governors and members of SACRE at The European Islamic Centre Oldham which was well attended by over 70 professionals and provided an ideal opportunity to refresh teaching strategies developed from the Oldham Agreed Syllabus. Workshop opportunities were provided including; Engaging boys in Religious Education, The RE Quality Mark with Naomi Anstiss and Sue Callaghan, The school linking Project with Mrs Suzy Chapman and GCSE planning which involved joint working with Rochdale Secondary schools led by Rachael Sunderland and Aisha Mohammed.

The central sessions included a keynote speech with an overview of Oldham's new Agreed Syllabus from Lat Blaylock (REToday).

The workshops were popular and evaluations indicated a desire for more opportunities for professional development in the future.

Professional development programme 2015-2016

Network meetings for Primary and secondary colleagues and an open meeting took place during the year with major focus on supporting the Religious Education Quality Mark, The Getting to Good Project and Approaches to Assessment in the new GCSE syllabuses from AQA.



Complaints concerning Religious Education 2015-2016

There have been no complaints received concerning the delivery of Religious Education

Complaints concerning collective worship

There have been no complaints received concerning matters pertaining to collective worship

Determinations

Horton Mill requested a renewal of their determination of collective worship and SACRE agreed to grant the determination

Links with other agencies

- Oldham SACRE is a subscribing member of the National Association of SACREs (NASCACRE)
- Oldham SACRE is a subscribing member of RE Today on line
- Oldham SACRE is linked to Manchester Diocese
- The Salford Diocesan link is under review
- Trans-Pennine Association of RE Inspectors Advisors and Consultants (AREIAC)
- Examination Board for Religious Studies (AQA)
- School Performance Team Oldham Council
- Oldham Inter Faith Forum
- Rochdale Council

Professional and administrative support

Throughout 2014-2015 Oldham SACRE was supported by a Clerk to SACRE Mrs Karen Holmes and latterly by Mrs Carol Hyde and a Business Support Officer Mr Peter Hawkins

Finance

The SACRE budget provided by Oldham Council covers basic running costs, permits members to attend national and local conferences relevant to religious education and collective worship. The Council has indicated willingness to resource activities that support the development of high quality religious education



Key Stage 4 - Entries in Religious Studies GCSE and GCE 2015 OLDHAM

Examination results

A report for members of OLDHAM SACRE



Contents of appendix:

- 1 Frontispiece
- 2 Contents
- 3 Comparison National data and Oldham GCSE 2015 & Grade distribution
- 4 Value Added Data

- 5 KS4 Performance Summary
- 6 KS4 Performance of Groups: Female & Male
- 7 Analysis KS4 School Performance Summary & KS4 Higher and lower performers
- 12 KS5 data for Oldham Schools

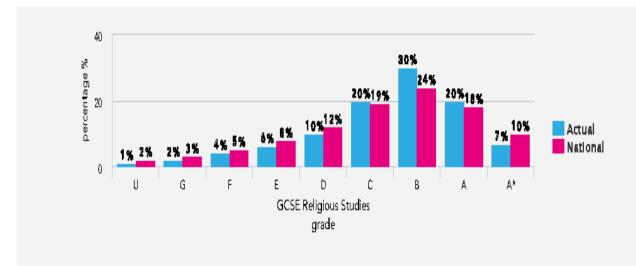
GCSE 2015 Oldham

Figures for (2014) in brackets

	A*-C%	A*-G%	UNGRADED		
National	71% (70.7%)	98% (97.9%)	2.0% (2.1%)		
Oldham	A*-C%	A*-G%	UNGRADED		
All Pupils	76% (81.9%)	99% (98.9%)	1.0% (1.1%)		
Girls	84% (85.5%)	99% (99.1%)	1.0% (0.9%)		
Boys	63% (76.8%)	98% (98.6%)	2.0% (1.4%)		

1174 pupils completed a full course in GCSE Religious Studies in 2015 which is an increase on the 2014 figure of 981. The percentage of pupils achieving A*-C Grade decreased from 81.9% to 76% in 2015. The overall A*-C Grade percentage in Oldham at full GCSE was 5% above the national average, a decrease from 2014 (11.2% above the national average.)


Grade distribution 2015 · actual results · 1174 pupils



The percentage of pupils achieving Grades A*-C was significantly above the National Average (71%). The average points score (APS) 42 points was significantly above the National Average (41 points)

Value Added

The Fischer Family Trust provides data about Value Added (VA). The system of analysis allows the achievement of pupils to be compared with other pupils nationally taking into account gender and month of birth as starting points. In Oldham pupils achieved an average points score significantly above the average, however this was lower than the previous year. Compared with other pupils nationally the pupils in Oldham achieving A*-C in Religious Studies were significantly above average nationally in terms of value added.



Shown as a bar chart below, pupil achievement A*-C was placed in the top 20% of all schools and significantly above average whilst the achievement of pupils achieving A*-A grades was in line with pupils' achievement nationally.

LA KS4 Progress 2015 GCSE Religious Studies · 1141 matched
% A*-A
+0%↓
FFT Rank 45
LOW BO 60 40 20 HIGH
In line with the national average (0%)
% A*-C
+6%
FFT Rank 15
LOW BO 60 40 20 HIGH
Significantly above the national average (0%)

The table below shows that whilst the number of pupils making 3 or 4 levels of progress was significantly positive, there was a decline in all areas compared to 2014 except the number of pupils achieving a GCSE grade A-G in 2015 which remained stable at 99%.

Oldham Council 2013- 2015 Summary GCSE Religious Studies Full Course

	A	ctual results		Pupil progress				
	2013	2014	2015	2013	2014	2015		
Number of Pupils / % Matched	1,019	971	1,174	97%	97%	97%		
Average Point Score	42 🔨	46 01	42ᠿ↓	+1.6🗘↑	+3.4 🗘 🕇	+1.2 ℃ ↓		
Average Grade	C+ 个	в 🗘 🛧	C+ ≎ ↓	+0.3 🗘 🕇	+0.6🗘	+0.2 0		
% A*.A	32% 🖯	48% 🔂 🕇	26% 🗸	+ 5% 🗘 🕇	+16% 🔂 🕇	+0% 🗸		
% A*-C	76% 0^	83% 🗘 🕇	76%⊖↓	+ 6% 🗘 🕇	+8% 🛟	+ 6% 🛟		
% A*-G	97 % 😑	99% 🖯 🕇	99%	-0%	+1%	+ 1%		
% 3 Levels Progress	75% C 1	83% 🖯 个	74%⊖↓	+8% 😌 个	+12% 🕀 🕇	+6% 🖯 🗸		
% 4 Levels Progress	51% 01	66% 🗘 🕇	47%⊖↓	+8% 🗘 个	+ 18% 🔂 🕇	+4% 🔂 🗸		

KS4 performance summary GCSE Religious Studies

In 2015 attainment A*-A declined from 48% to 26% and progress declined from 16% in 2014 The performance of higher attainers in 2015 was significantly negative as shown in the table below whilst those with low prior attainment did significantly better at A*-A grades

The attainment of boys was below that of girls although both groups performed significantly better than other pupils nationally.

Based on prior attainment apart from high attainers, middle and low attainers were significantly above the national average, middle attainers did less well than similar groups in 2014.

CER	KS4 Grade Summary by Subj	ect (bet	a)													
	·,		.,													
ubje	ct: Religious Studies (461	0) / Ex	am: G	CSE Ful	ll Cour	se (310))									
st. N o.	Centre	NOR	NOE	*	A	8	с	D	E	F	G	U	х	A*- C	A*-G	Avg Pts
	National (State Funded)	271219	135318	12.9	21.7	24.6	17.7	10.3	6.0	3.5	1.9	1.1	03	76.9	98.6	43.4
	LA (State Funded)	1402	630	9.7	25.1	31.9	16.8	7.9	4.4	1.4	1.9	0.8		83.5	99. 2	44.6
608	Blessed John Henry Newman Roman Catholic College	129	118	11.0	28.0	26.3	13.6	7.6	5.1	1.7	5.1	1.7		78.8	983	43.6
023	Failsworth School	143	16	6.3	12.5	31.3	12.5	6.3	25.0			63		62.5	93.8	38.6
027	North Chadderton School	122	12	25.0	333	16.7	16.7	8.3						91.7	100.0	49.0
905	Oasis Academy Oldham	107	12		8.3	33.3	16.7	33.3		83				58.3	100.0	39.5
026	Saddleworth School	135	123	3.3	17.1	34.1	30.1	8.1	4.1	2.4	0.8			84.6	100.0	43.1
600	The Blue Cost CofE School	118	117	3.4	31.6	38.5	18.8	6.8	0.9					92.3	100.0	46.2
605	The Crompton House Church of England Academy	88	83	12.0	34.9	43.4	72		2.4					97.6	100.0	48.7
011	The Hathershaw College	107	38	28.9	184	26.3	18,4	5.3	2.6					92.1	100.0	48.4
906	The Oldham Academy North	63	21	28.6	28.6	28.6	9.5	4.8						95.2	100.0	50.0
028	The Raddyffe School	150	22	22.7	36.4	36.4	4.5							100.0	100.0	50.6
907	Waterhead Academy	123	68	5.9	147	17.6	13.2	20.6	13.2	4.4	7.4	2.9		51.5	97.1	37.3

Female

NCER	KS4 Grade Summary by Subj	ect (bet	a)														2015 NPD
Subje	ct: Religious Studies (461	0) / Ex	am: (GCSE Ful	ll Cour	se (310)										
Est. No.	Centre	NOR	NOE	*	A	B	С	D	E	F	G	U	х	A*-C	A*-G	Avg Pts	
-	National (State Funded)	282620	1 17940	5.6	14.0	22.5	21.2	14.6	9.5	6.0	3.6	2.7	0.4	63.3	96.9	38.9	
-	LA (State Funded)	1537	545	3.9	13.0	27.0	24.4	13.4	7.9	6.1	2.6	1.7	0.2	68.3	98.2	39.7	
4608	Blessed John Henry Newman Roman Catholic College	135	126	3.2	11.1	25.4	24.6	11.1	11.1	63	3.2	4.0		64.3	96.0	37.9	
4023	Failsworth School	150	20	5.0	5.0	25.0	20.0	25.0	15.0	5.0				55.0	100.0	38.8	
4027	North Chadderton School	139	7	14.3		14.3	28.6	14.3	14.3	143				57.1	100.0	38.3	
6905	Oasis Academy Oldham	122	6			16.7	50.0			16.7	16.7			66.7	100.0	34.0	
4026	5a ddleworth 5chool	136	94		53	17.0	36.2	22.3	8.5	74	1.1	1.1	1.1	58.5	97.9	36.9	
4600	The Blue Coat CofE School	100	99	4.0	152	35.4	24.2	8.1	4.0	5.1	3.0	1.0		78.8	99.0	41.7	
4605	The Crompton House Church of England Academy	111	102	4.9	24.5	43.1	15.7	6.9	2.0	2.0	1.0			88.2	100.0	45.2	
4011	The Hathershaw College	98	18	16.7	222	5.6	22.2	5.6	22.2		5.6			66.7	100.0	41.7	
6906	The Oldham Academy North	Π	9		11.1	22.2	33.3	22.2		11.1				66.7	100.0	39.3	
4028	The Raddyffe School	144	12	16.7	16.7	33.3	25.0	8.3						91.7	100.0	46.5	
6907	Waterhead Academy	155	51	2.0	7.8	9.8	17.6	25.5	13.7	13.7	5.9	3.9		37.3	96.1	33.3	

10 | 1 48 C

Analysis of full GCSE 2015 Male and Female and performance of groups

The number of female candidates entered for the subject was 630 and male candidates 544.

The percentage of females achieving A*-C grade was 83% which was significantly above the national average and the percentage of males achieving grade A*-C was 68%, also significantly above the national average but a decline from 2014.

35 % of females achieved at the highest grade level (A*A) and 17% of males achieved at the highest grade (A*A) a decline from the previous year. Overall both males and females made positive progress, girls' progress being significantly positive at A*A & A*-C grades but for males negative at A*A grades, which was a decline from 2014. The progress made by males at grades A*-G was positive and for females, average. The bar chart shows positives in green at A*-C grades.

Oldham Council - Overall performance 2015

			_	_				
			A	ctual resu	ılts	P	upil progre	ess
		Pupils	% A*-A	% A*-C	% A*-G	% A*-A	% A*-C	% A*-G
ummary	All Pupils	1174	26% 🤟	76%⊖↓	99%	+0% 🗸	+6% 🛟	+1%
Gender	Male	544	17% 🗸	68%⊖↓	98%	-1% 🗸	+5%≎√	+1%
	Female	630	35% √	83% 🗘	99%	+1% 🗸	+7% 🗘	+0%
Prior	Higher attainers	395	43%⊖√	93%	100%	-5% 🗸	+2%	+0%
Attainment	Middle attainers	512	21% 🗸	79% 🗘 🗸	100%	+2% 🗸	+8% 🛟	+1%
	Lower attainers	237	8% 🛟	46% 🗘	95%	+4% 🛟	+9% 🛟	+1%
Pupil	FSM (in last 6 years)	287	22%	61%	96%	+4%	+1%	-1%
Premium	Not FSM (in last 6 years)	887	28% 🤳	81%⊖↓	100% 😌	-1% 🗸	+8% 🛟	+1% 🛟
SEN	School Action	87	12%	59%	94%	-2%	+6%	-1%
JEIN	School Action +	2		0%	100%	-20%	-47%	+ 12%
	Statement	- 14		50%	93%	-3%	+11%	+4%
	No SEN		28% 🗸	78%⊖↓	99%	+0% 🗸	+6%0	+1% 😌
EAL	First language not	281	35%	73%	98%	+ 18% 😌	+ 16% 😌	+2%
	English							
	First language English	893	24% 🗢 🗸	• 77% ⊖↓	99% 😌	-5% 🗢 🗸	+3%≎√	+0%
FSM	FSM	157	21%	56%	95%	+4%	-2%	-1%
	Not FSM	1017	27% 🚽	80%≎√	99% 😌	-0% 🗸	+7% 🕄	+1% 🕄
Mobility	Joined in Y10 or Y11	19	21%	42%	100%	-3%	-30% 😑	+4%
	Joined before Y10	1155	27% 🗸	77% 🔂 🗸	99%	+0% 🗸	+7% 🔂	+1%
Ethnicity	White			78% 🗘 ↓	99% 😏	-5% 🗢 🗸		+0%
Ethnicity	Black Caribbean		21%	71%	100%	-7%	-1%	+1%
	Black African		53%	74%	95%	+30%	+12%	-3%
	Indian	2	50%	50%	100%	+27%	-9%	+3%
	Pakistani	172	28%	67%	98%	+11% 🛟	+9% 🛟	+1%
	Bangladeshi	93	44%	86% 个	100%	+25% 😌	+ 24 % 🛟	+2%
	Other Asian	12	17%	83%	100%	-10%	+11%	+1%
	Any Other	15	33%	60%	93%	+20%	-3%	+4%
	Unknown	7	29%	71%	100%	-4%	+11%	+8%

Pupils with first language not English made significantly better progress in 2015. Pakistani and Bangladeshi heritage pupils also made significantly better progress especially at the higher grades A*-A. The analysis indicates some pupils joining in Y10 and 11did not make the progress expected.

KS4 Progress 2015

Performance of schools academies and free schools 2015

KS4 school performance summary 2015

GCSE Religious Stu								GCSE Religious Studies	
		ļ	Actual resul	ts	Р	upil progres	S	Actual I	Results
	Pupils	% A*-A	% A*-C	% A*-G	% A*-A	% A*-C	% A*-G	% A	*-C
LA Oldham (353)	1174	26% 🗸	76%⊕↓	99%	+0% 🗸	+6% 🖯	+1%		
Blessed John Henry	244	26%	71%	97%	+2%	+7% 🛟	+1%	(34) The Radclyffe (3534028)	
Newman RC College (3534608)								(185) The Crompton House CoE Academy (3534605)	
Failsworth (3534023)	36	14% 🗸	58%	97%	-10% 🗸	-10%	-1%	(30) The Oldham Academy North (3536906)	
North Chadderton (3534027)	19	42%	79%	100%	+ 18%	+11%	+2%	(216) The Blue Coat CoE (3534600)	
Oasis Academy Oldham (3536905)	18	6% 🗢	61% 个	100%	-14%	-0% 个	+3%	(56) The Hathershaw College (3534011)	
Saddleworth (3534026)	216	14% 🗢 🗸	74% 🗸	100%	-16% 🗢 🗸	-3% 🗸	+0%	(19) North Chadderton (3534027)	
The Blue Coat CoE (3534600)	216	28% 🗸	86% 🗘 ↓	100%	-2% 🗸	+11% 🗘	+1%	(216) Saddleworth (3534026)	
The Crompton House CoE Academy	185	37%ᠿ↓	92% 😌	100%	+3% 🗸	+13% 😌	+1%	(244) Blessed John Henry Newman RC College (3534608)	
(3534605)								(18) Oasis Academy Oldham (3536905)	
The Hathershaw College (3534011)	56	45% 🛟	84% 🛟	100%	+ 25% 🛟	+21% 😌	+3%	(36) Failsworth (3534023)	
The Oldham Academy North (3536906)	30	43% 🔨	87%	100%	+21% 🗘	+22% 🛟	+2%	(119) Waterhead Academy (3536907)	

KS4 higher and lower performing schools 2015 GCSE Religious Studies

	Higher performing	Lower performing
Overall attainment actual results	The Radclyffe (34)⊖ The Oldham Academy North (30)⊙↑ The Crompton House CoE Academy (185)⊖↓ The Hathershaw College (56)⊖ The Blue Coat CoE (216)⊖↓	Waterhead Academy (119)⊖↓ Failsworth (36) Saddleworth (216) ↓ Blessed John Henry Newman RC College (244)
Overall achievement pupil progress	The Raddyffe (33) ↔ The Hathershaw College (55) ↔ The Oldham Academy North (29) ↔ The Crompton House CoE Academy (182) ↔ The Blue Coat CoE (213) ↔ ↓	Saddleworth (213) ● ↓ Failsworth (35) ↓ Waterhead Academy (115)

The number in brackets is the number of students included in the examination entry cohort.

No short course entries on record

2014 Short course RE Figures for (2013) in brackets

	A*-C%	A*-G%	UNGRADED
National	53.1%	95.2%	4.8%
Oldham	A*-C	A*-G	UNGRADED
All pupils	38.3% (41.7%)	89.7% (85.8%)	10.3% (14.2%)
Girls	37.9% (48.5%)	88.4% (89.9%)	11.6% (10.1%)
Boys	38.7% (35.5%)	90.8% (82.1%)	9.2% (17.9%)

FULL COURSE GCSE National data 1993-2015

A*	А	В	С	D	Е	F	G	U	A*-C	A*-U
----	---	---	---	---	---	---	---	---	------	------

Religious Studies

2015	10.8	19.0	23.6 18.8	11.9	7.2	4.4	2.6	1.7	72.2	295730
2014	10.9	19.3	23.0 18.3	11.8	7.4	4.5	2.8	2.0	71.5	282099
2013	11.2	19.7	22.8 18.7	11.8	7.0	4.4	2.7	1.7	72.4	263988
2012	11.8	20.3	22.9 18.7	11.4	6.8	4.2	2.4	1.5	73.7	239123
2011	11.7	20.2	22.7 18.7	11.4	6.9	4.3	2.5	1.6	73.3	221974
2010	12.0	20.1	22.6 18.4	11.5	7.1	4.5	2.4	1.4	73.1	188704
2009	12.6	20.1	22.3 18.4	11.6	7.0	4.3	2.3	1.4	73.4	182288
2008	13.2	19.4	21.8 18.1	11.7	7.3	4.5	2.5	1.5	72.5	179139
2007	12.3	19.2	21.4 18.6	11.8	7.5	4.8	2.6	1.8	71.5	171123
2006	11.2	19.3	21.3 18.8	12.2	7.8	4.7	2.8	1.9	70.6	159681
2005	10.5	18.8	20.8 18.5	12.5	8.3	5.4	3.1	2.1	68.6	147516
2004	9.4	17.9	20.3 18.2	13.1	9.0	6.1	3.5	2.5	65.8	141037
2003	9.1	16.4	19.5 18.8	13.2	9.3	6.3	3.9	3.5	63.8	132304
2002	8.5	14.6	19.5 19.1	13.0	10.0	7.2	4.4	3.7	61.7	122637
2001	8.0	13.7	18.5 19.4	13.5	10.7	7.6	4.8	3.8	59.6	119550
2000	7.5	13.5	18.4 19.5	13.9	10.7	7.7	4.8	4.0	58.9	116234
1999	6.6	13.1	18.2 20.3	14.3	11.0	8.0	4.9	3.6	58.2	115679
1998	5.5	12.6	18.5 19.9	14.2	11.3	8.5	5.4	4.1	56.5	113381
1997	4.9	12.0	18.7 21.0	15.0	11.7	8.5	5.2	2.8	56.7	118545
1996	4.4	12.0	18.8 20.7	14.7	12.1	8.9	5.3	3.1	55.9	116549
1995	3.5	12.2	19.6 21.4	14.6	12.3	8.7	5.1	2.6	56.7	110373
1994	2.9	12.0	19.8 22.1	14.2	12.1	8.9	5.5	2.5	56.8	102544
1993	@	13.7	19.1 22.2	14.8	12.5	8.9	5.6	3.2	55.0	98549

@ No A* Grade awarded

Trends over time OLDHAM Full GCSE

GCSE FULL	% A*-C	Annual	% A*-C	Variance	Entry
COURSE	Oldham	change	National	Oldham	-
				/National	
2008	73.2		72.5	+0.7	895
2009	76.7	3.5	73.4	+2.7	952
2010	73.1	-3.6	73.1	0.0	990
2011	70.8	-2.3	73.3	-2.5	872
2012	72	1.2	73.7	-1.7	987
2013	76.1	4.1	72.4	+3.7	1020
2014	81.9	5.8	70.7	+11.2	981
2015	76	-5.9	71	+5	1174

Short Course GCSE Trends over time

GCSE SHORT	% A*-C Oldham	Annual change	% A*-C National	Variance Oldham	Entry
COURSE	Cidilam	change	National	/National	
2008	45		51.4	-6.4	1348
2009	34.3	-10.7	52.5	-18.2	1031
2010	49.7	15.4	52.3	-2.6	912
2011	53.7	4.0	50.6	3.1	660
2012	42.4	-11.3	50.3	-7.9	766
2013	41.7	-0.7			791
2014	38.3	-3.4	53.1	-14.8	436
2015	No data	No data	No data	No data	No data

GCE Advanced Level 2015

KS5 Grade Summary by Sub Subject: Religious Studies (46	-	xam: G	SCE A le	vel (1'	11)								
Est. No. School/College	NOE	*	A	8	С	D	E	U	X	A*-A	A*-8	A*- E	Avg Pts
- LA (State-funded Schools/Colleges)	60		16.7	31.7	30.0	18.3	33			16.7	48.3	100.0	222.0
4600 The Blue Coat Coff School	24		25.0	29 2	25.0	20.8				25.0	54.2	100.0	227.5
4605 The Crompton House Church of England Academy	3				66.7	33.3						100.0	200.0

Standing Advisory Council on Religious Education (SACRE)

Mr Nasim Ashraf		
	Appoint Date	25 Mar 2013
	Expiry Date	31 Aug 2016
	Post Type	Muslim (Committee A)
Miss Jacqueline Beattie		
	Appoint Date	01 Sep 2010
	Expiry Date	31 Aug 2016
	Post Type	Teachers Associations (NUT) (Committee C)
Mr David Brierley		
	Appoint Date	29 Nov 2012
	Expiry Date	31 Aug 2016
	Post Type	Free Church (Committee A)

Mr Peter Butler		
	Appoint Date	01 Sep 2004
	Expiry Date	31 Aug 2016
	Post Type	
	Post Type	Free Church (Committee A)
Mrs Mary Butt		
	Appoint Date	
	Expiry Date	01 Jan 2011
	Email	31 Aug 2016
	Post Type	
	Post Type	Teachers Associations (ATL) (Committee C)
Reverend Sheila Coop		
	Appoint Date	
	Expiry Date	30 Jul 2012
		31 Aug 2016
	Post Type	
	Post Type	Free Church (Committee A)
Mrs Helen Freeborn		
	Appoint Date	
	Expiry Date	01 Sep 2013
		31 Aug 2016

Mrs Gillian Kay			Appoint Date
	Expiry Date	08 Mar 2012	
	Post Type	31 Aug 2016	
	Post Type	Primary Headteacher (Committee D)	
Mr Marcus Keller			Appoint Date
	Expiry Date	21 Mar 2006	
	Post Type	31 Aug 2016	
	Post Type	Jewish (Committee A)	
Mr Kamal Khan			Appoint Date
	Expiry Date	08 Apr 2013	
	Post Type	31 Aug 2016	
	Post Type	Muslim (Committee A)	
Ms Elaine Kinder			Appoint Date
	Expiry Date	06 Aug 2012	
	Post Type	31 Aug 2016	
	Post Type	Free Church (Committee A)	
Mr Graham McGuffie			Appoint Date
	Expiry Date	13 Mar 2013	
	Post Type	31 Aug 2016	
	Post Type	Church of England (Committee B)	

Councillor Edward Moores		
	Appoint Date	
	Expiry Date	24 May 2012
		31 Aug 2016
	Post Type	
	Post Type	LA (Committee D)
Mr Peter Morgan		
	Appoint Date	
	Expiry Date	01 Sep 2010
		31 Aug 2016
	Post Type	
	Post Type	Free Church (Committee A)
Ms Lesley Parry		
	Appoint Date	
	Expiry Date	01 Oct 2012
		31 Aug 2016
	Post Type	Secondary School leaders
	Post Type	Secondary Headteacher (Committee D)

Mr Alan Roughley			Appoint Date
	Expiry Date	24 May 2012	
		31 Aug 2016	
	Post Type		
	Post Type	LA (Committee D)	
Lieutenant Simon Rowney			
	Appoint Date		
	Expiry Date	06 Mar 2013	
		31 Aug 2016	
	Post Type		
		Free Church (Committee A)	
	Post Type	Free Church (Committee A)	
Reverend Deborah Sandercock		quare Chadderton Oldham	OL9 9NY
			OL9 9NY
	30 St George Sc		OL9 9NY
	30 St George Sc Appoint Date	quare Chadderton Oldham	OL9 9NY
	30 St George Sc Appoint Date	quare Chadderton Oldham 23 May 2013	OL9 9NY
Sandercock	30 St George Sc Appoint Date Expiry Date	quare Chadderton Oldham 23 May 2013	OL9 9NY
Sandercock	30 St George Sc Appoint Date Expiry Date Post Type	quare Chadderton Oldham 23 May 2013 31 Aug 2016	OL9 9NY
Sandercock Work	30 St George Sc Appoint Date Expiry Date Post Type	quare Chadderton Oldham 23 May 2013 31 Aug 2016	OL9 9NY
Sandercock Work	30 St George Sc Appoint Date Expiry Date Post Type Post Type	quare Chadderton Oldham 23 May 2013 31 Aug 2016	OL9 9NY
Sandercock Work	30 St George Sc Appoint Date Expiry Date Post Type Post Type Appoint Date	quare Chadderton Oldham 23 May 2013 31 Aug 2016 Church of England (Committee B)	OL9 9NY

Reverend Howard Sutcliffe					
Home	01457 872 412	Expiry Date	17 Nov 1994		
		Post Type	31 Aug 2016		
		Post Type	Church of England (Committee B)		

Appoint Date

Mr Mohammed Tufail		
	Appoint Date	
	Expiry Date	25 Mar 2013
	Email	31 Aug 2016
	Post Type	
	Post Type	Muslim (Committee A)
Rabbi Daniel Walker		
Rabbi Daniel Walker	Appoint Date	
Rabbi Daniel Walker	Appoint Date Expiry Date	09 May 2011
Rabbi Daniel Walker		09 May 2011 31 Aug 2016
Rabbi Daniel Walker	Expiry Date	

Co-opted members

Subject leads:

Mrs S Callaghan:	Headteacher: Christ Church CE School Denshaw
Ms Rachael Sunderland:	Head of Religious Studies
	Saddleworth 11-16 School
Ms Jen Draper:	Acting Head of Religious Studies
	Saddleworth 11-16 School